AuCPace: Efficient Verifier-Based PAKE protocol tailored for the IIoT

Björn Haase, Benoît Labrique Endress + Hauser Conducta GmbH & Co. KG.







Passwords ...



Passwords ...

This Talk:

... In case that we are forced to accept that we can't avoid them: How could we at least make their use as secure as possible ...

even when facing tight resource constraints.



Passwords ...

This Talk:

... In case that we are forced to accept that we can't avoid them: How could we at least make their use as secure as possible ...

even when facing tight resource constraints.

System-level approach



Examples for process industry installations and field devices



Examples for process industry installations and field devices





Security for industrial control equipment

- Security: A rather new topic for industrial control
- First step for security: focus on machine-to-machine interfaces and protocols.
- HMI interfaces often considered in a second step only.
- E+H: Remote HMI service access mostly provides an even larger attack vector!
- Most widespread authentication mechanism for HMI interfaces 2019: Passwords

Requirements derived when planning the E+H BlueConnect App Architecture

- In very important settings no PKI at the customer installation!
 => HMI security solution shall not rely on PKI.
- Network access to central authentication servers is not always available (Subnetworks "air-gapped" for security reasons / Devices integrated to legacy fieldbuses) => Support required for "offline" authentication with local storage of credentials
- Some devices have extremely tight resource constraints. (Intrinsically safe explosion protection by power and energy limits, See [HL17])
- Devices might become physically accessible for the adversary.
- We shall prepare the architecture for two-factor authentication, but need to accept that our customers will often stick to the concept of "passwords" for HMI authentication only.

Result of our assessment

We are forced to work with passwords?

Lets then do our very best to protect our customer's installations!

We need a combination of two elements:

- Verifier-based password authenticated key exchange (V-PAKE)
- State-of-the-art memory-hard password hashes

Astonishingly there is no established industry standard solution!

Our protocol proposals

"Augmented Composable Password-Authenticated Connection Establishment"

AuCPace

"Composable Password-Authenticated Connection Establishment"

CPace

- Constructions were designed for allowing freely usable implementations avoiding patents in order to make it suitable for more widespread use and, possibly, standardization.
- Motivation for this paper: Security proof will be pre-condition for more widespread use.
- This talk also considers preliminary results from the second review round carried out in the context of the CFRG PAKE selection process.

Outline of this talk

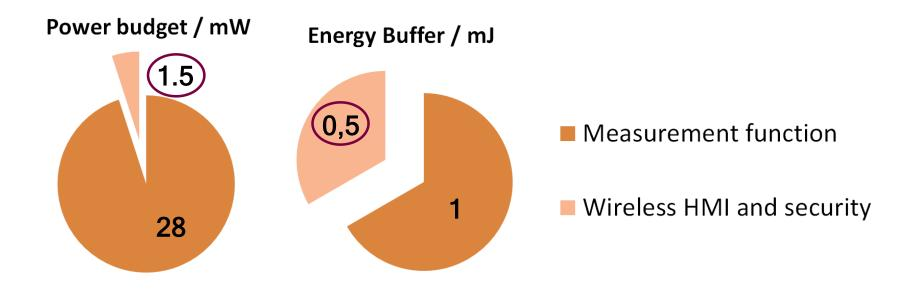
- AuCPace and CPace protocols and their security analysis
- Comparison with other V-PAKE nominations from current CFRG selection process
- Implementation strategy and results on ARM Cortex-M4 and Cortex-M0

• Summary

CHES2017: Typical budget constraints for Ex-ia field devices

- Ignition by hot surfaces \rightarrow Limit peak supplied electrical power
- Ignition by Sparks \rightarrow Limit size of energy buffers (e.g. capacitors)












Optimization strategy

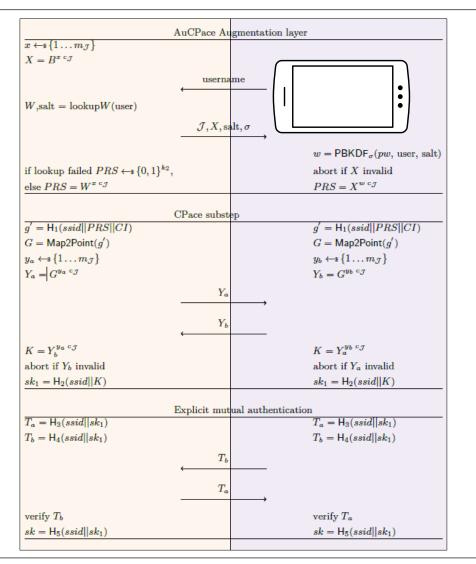
- Protocol level
 - Allow for fast curves: X25519 Diffie-Hellman
 - "x-coordinate-only" solution avoids need for point compression
 - Secure quadratic twist of Curve25519: AuCPace simplified point verification
 - No hash over full protocol transcripts required
 - Refer the password hash to the powerful client
- Curve25519 group element operations
 - Optimization of Elligator2 in comparison to [HL17] by using method from [BDL+11]
- Fe25519 field operations
 - Optimized assembly-level code using register-allocating code-generator tool

AuCPace is a two-party *verifier-based* Password-Authenticated Key Exchange (PAKE) protocol



AuCPace is a two-party *verifier-based* Password-Authenticated Key Exchange (PAKE) protocol


 Client side (e.g. tablet PC): Clear-text password ("pw") available



AuCPace is a two-party *verifier-based* Password-Authenticated Key Exchange (PAKE) protocol

 Client side (e.g. tablet PC): Clear-text password ("pw") available

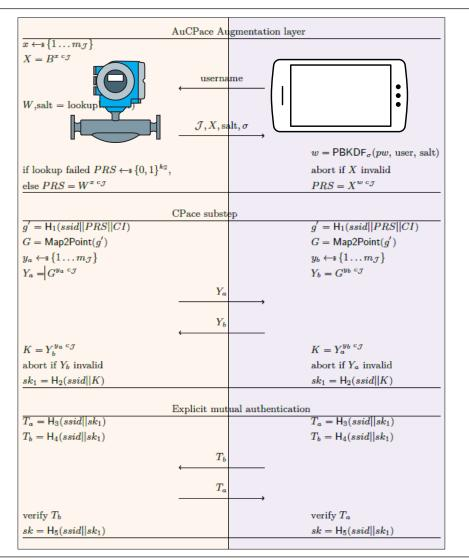
Typically large memory, powerful computation capabilities. (scrypt/Argon2)





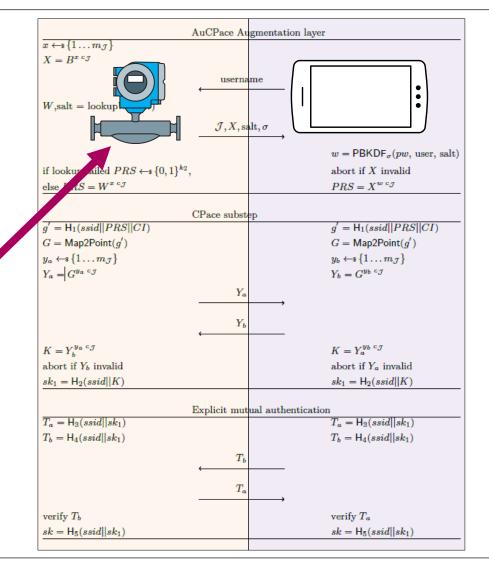
AuCPace is a two-party *verifier-based* Password-Authenticated Key Exchange (PAKE) protocol

- Client side (e.g. tablet PC): Clear-text password ("pw") available
- Server side (e.g. field device) Password verifier ("W")



AuCPace is a two-party *verifier-based* Password-Authenticated Key Exchange (PAKE) protocol

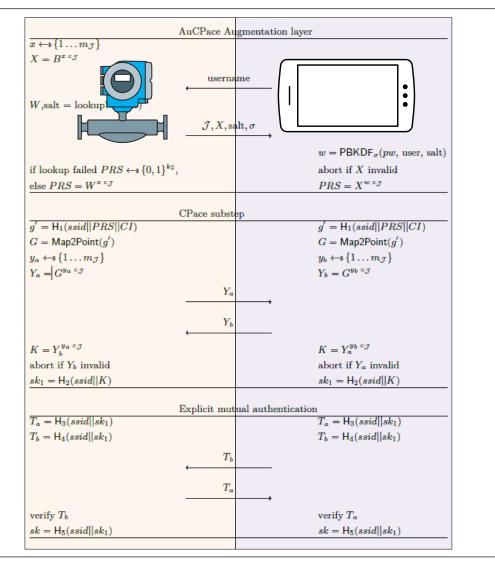
- Client side (e.g. tablet PC): Clear-text password ("pw") available
- Server side (e.g. field device) Password verifier ("W")
- Strongly constrained device

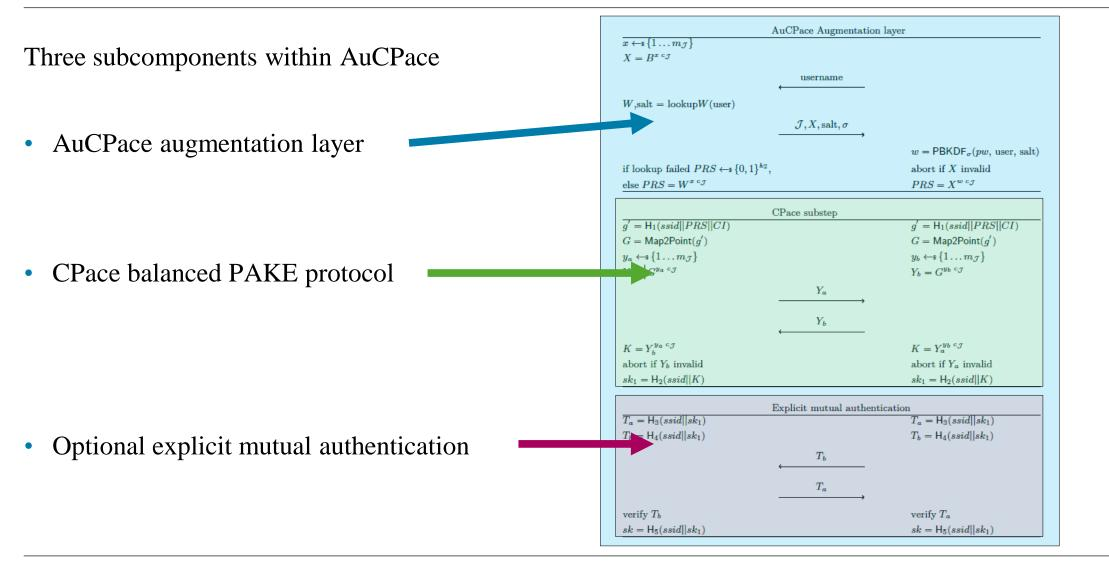


AuCPace is a two-party *verifier-based* Password-Authenticated Key Exchange (PAKE) protocol

- Client side (e.g. tablet PC): Clear-text password ("pw") available
- Server side (e.g. field device) Password verifier ("W")

V-PAKE: Knowledge of password verifier W does not allow for taking over the client role.







- 1. Password verifiers W
- 2. Session establishment



The password verifier W is calculated in two steps.

salt
$$\leftarrow \{0, 1\}^{l}$$

 $w = \mathsf{PBKDF}_{\sigma}(pw, \text{ username, salt})$
 $W = B^{w \ c \mathcal{J}}$



The password verifier W is calculated in two steps.

• Memory hard password hash

salt
$$\leftarrow \{0, 1\}^{l}$$

 $w = \mathsf{PBKDF}_{\sigma}(pw, \text{ username, salt})$
 $W = B^{w \ c \mathcal{J}}$

The password verifier W is calculated in two steps as a combination of a

• Memory hard password hash

AuCPace25519: scrypt, $\sigma = (r = 8, N = 32768, p = 1)$

salt
$$\leftarrow \{0, 1\}^{l}$$

 $w = \mathsf{PBKDF}_{\sigma}(pw, \text{ username, salt})$
 $W = B^{w \ c \mathcal{J}}$

The password verifier W is calculated in two steps as a combination of a

- Memory hard password hash
- Fixed-Base-Point Diffie-Hellman group operation

AuCPace25519: X25519

salt
$$\leftarrow \{0, 1\}^{l}$$

 $w = \mathsf{PBKDF}_{\sigma}(pw, \text{ username, salt})$
 $W = B^{w \ c_{\mathcal{J}}}$

The password verifier W is calculated in two steps as a combination of a

- Memory hard password hash
- Fixed-Base-Point Diffie-Hellman group operation

AuCPace proofs explicitly consider non-prime-order groups with small co-factors


salt
$$\leftarrow \{0, 1\}^{l}$$

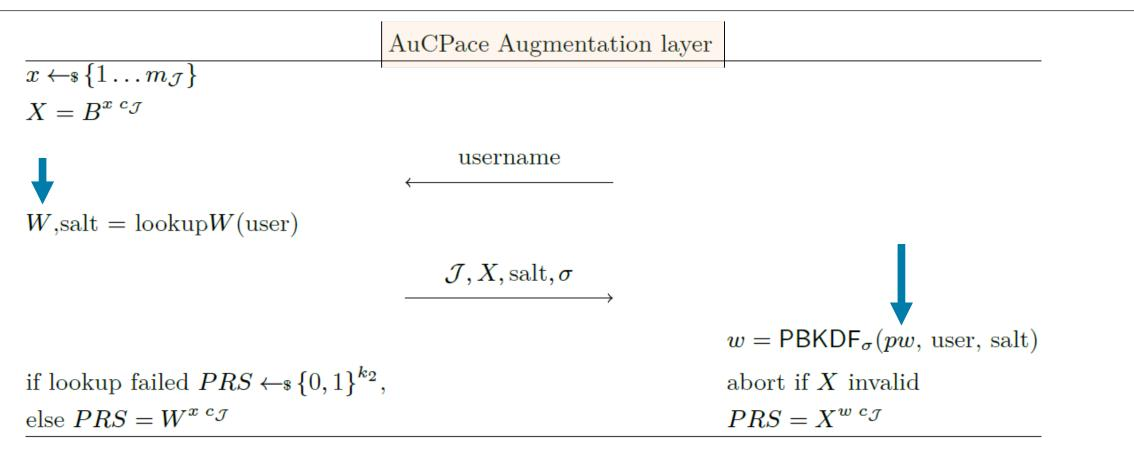
 $w = \mathsf{PBKDF}_{\sigma}(pw, \text{ username, salt})$
 $W = B^{w c_{\mathcal{J}}}$

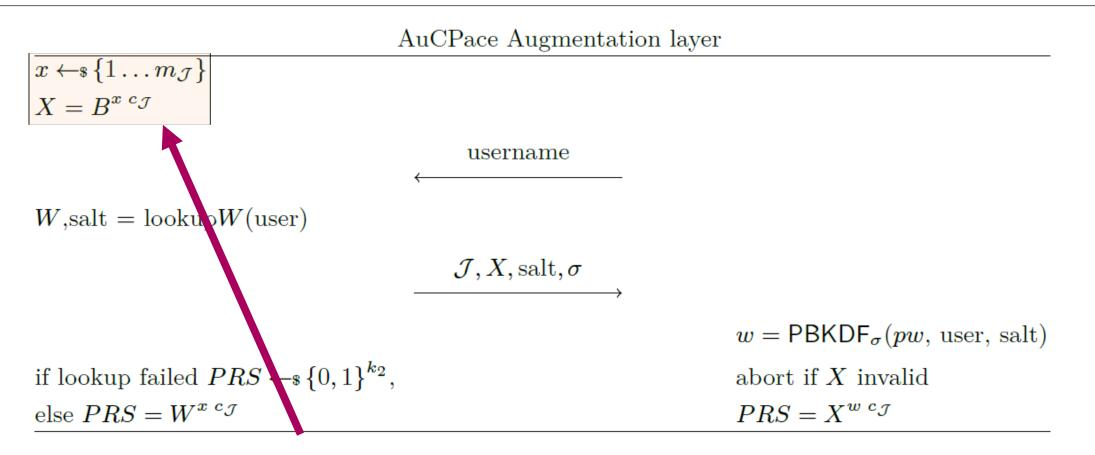
Session key establishment:

```
Client has access to clear-text password "pw"
```

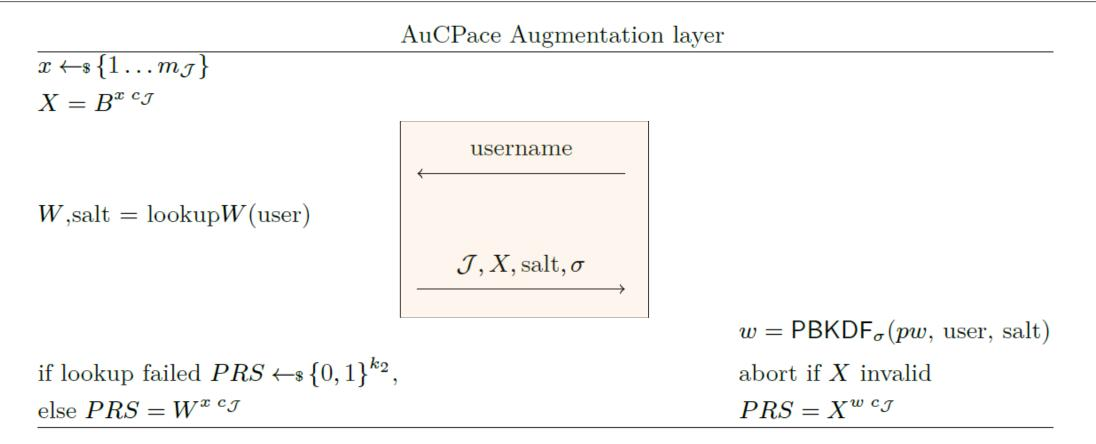
Server has access to verifier "W"



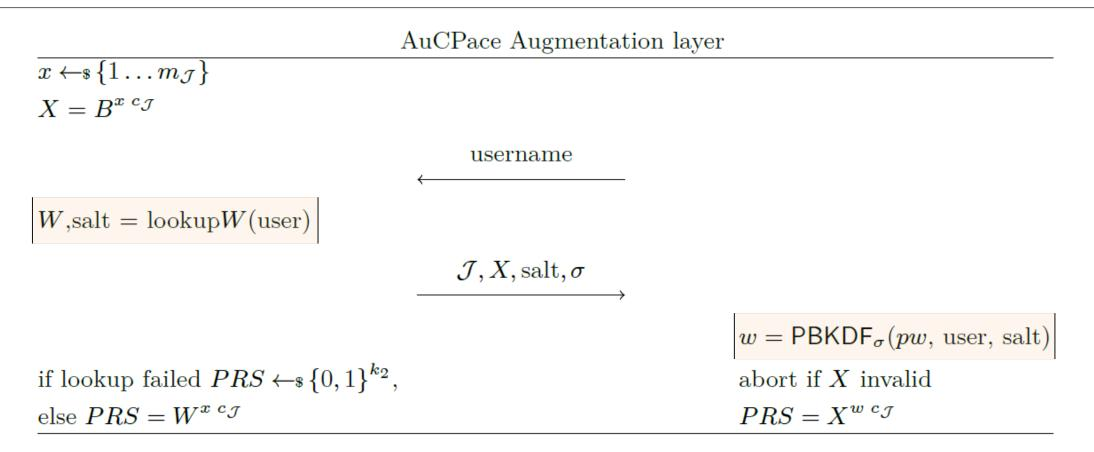




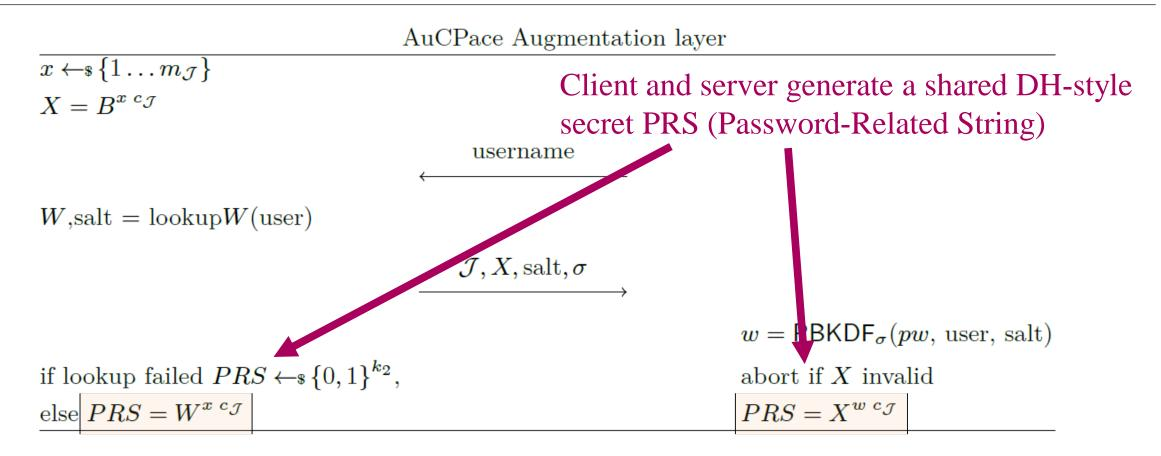
Server generates DH key pair (x , X) Ephemeral: "full augmentation" or static: "partial augmentation"

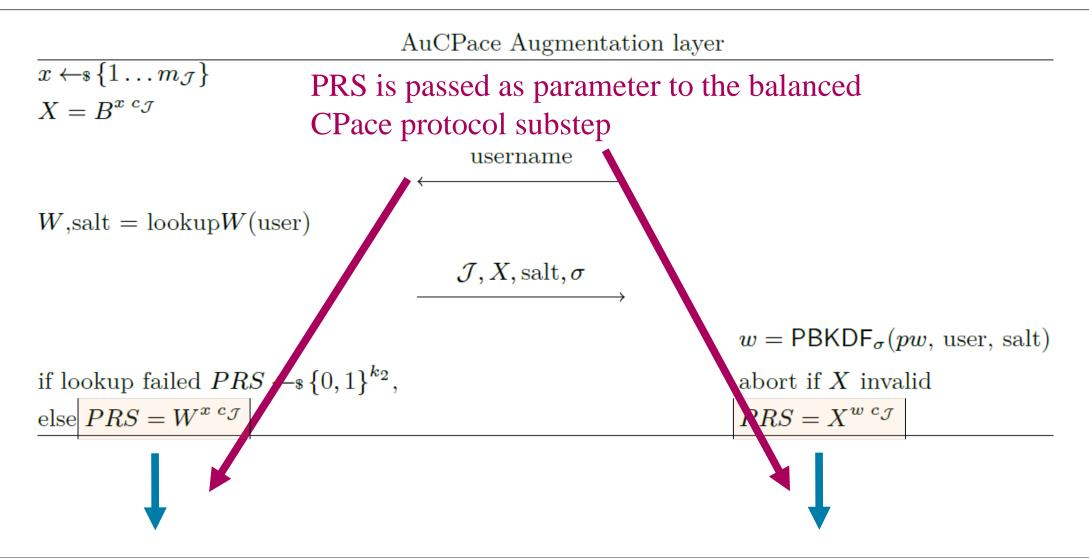


Username and password hashing information is exchanged




Password verifier lookup // Password hash calculation

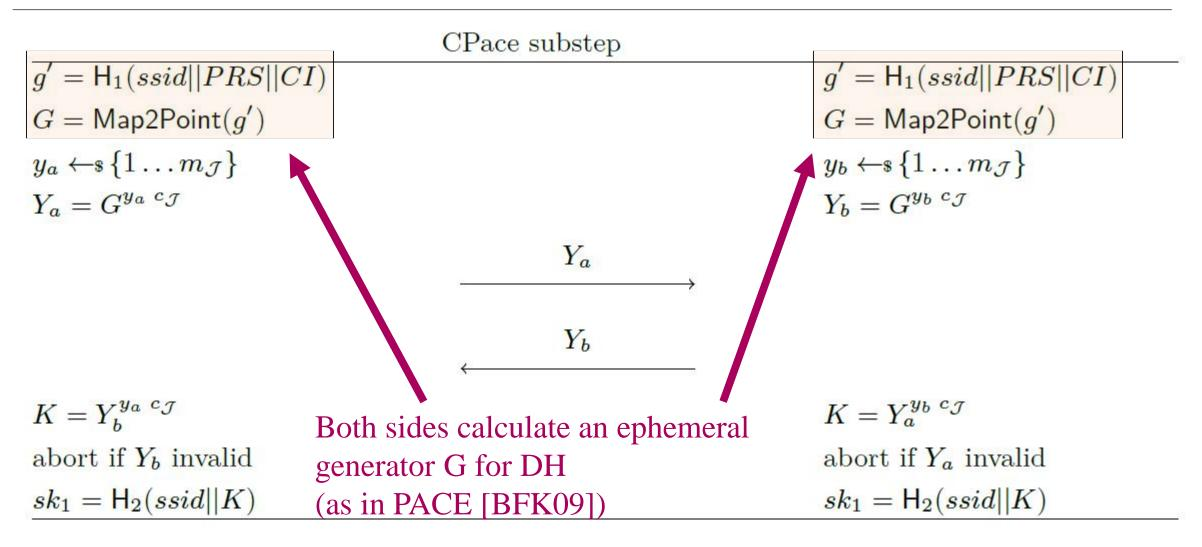


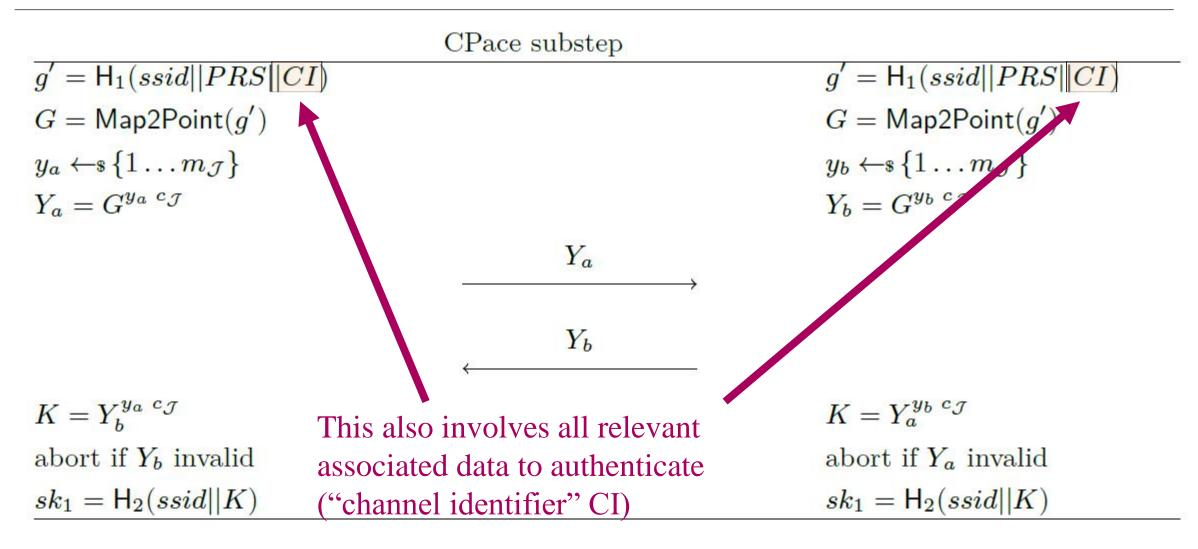


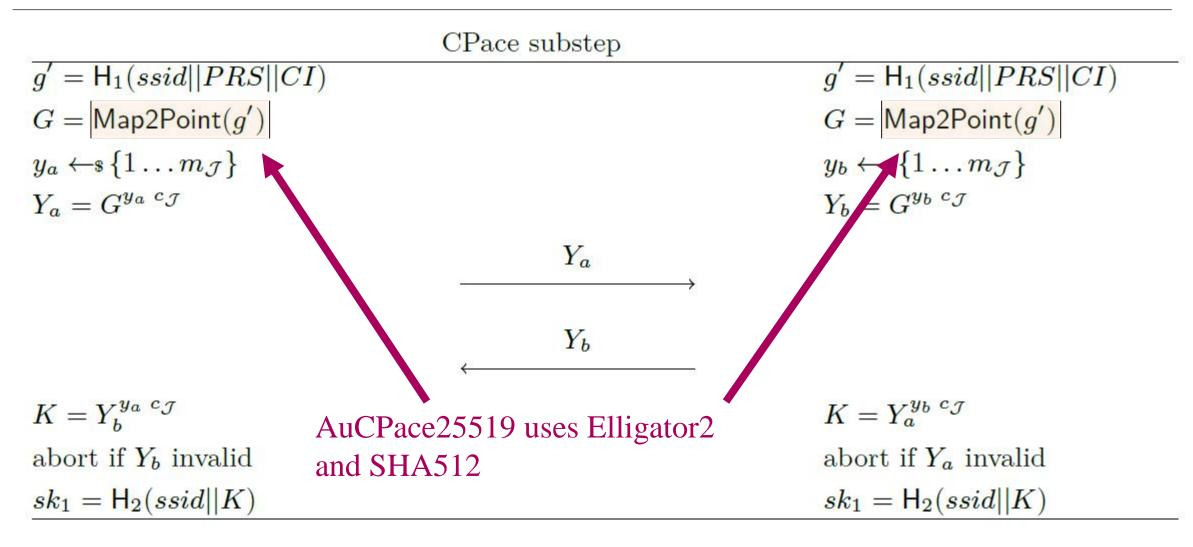
Three subcomponents within AuCPace



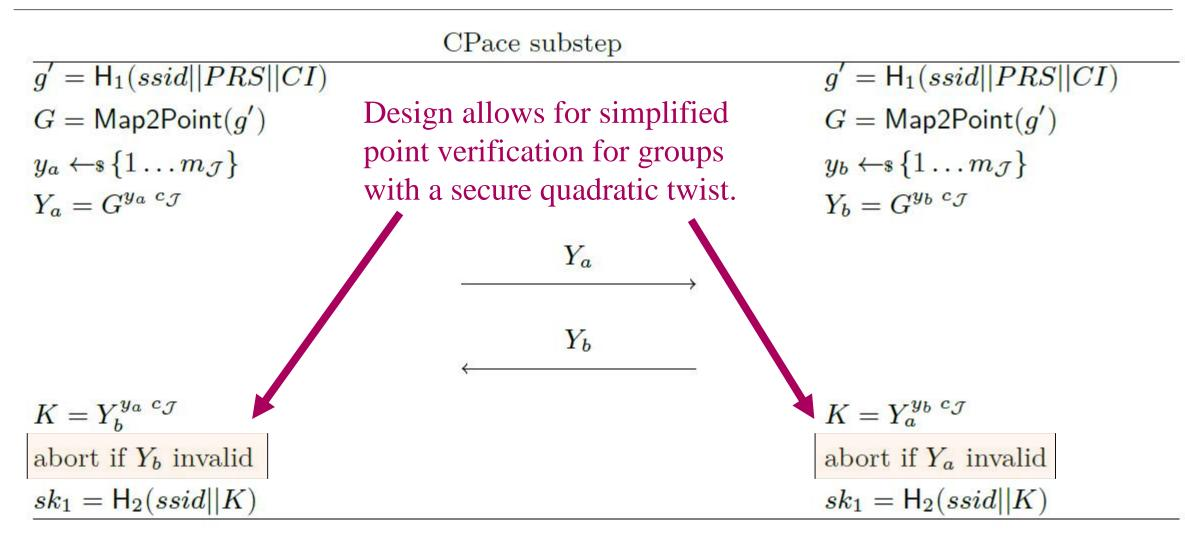
	CPace substep	•
$g' = H_1(ssid PRS CI)$		$g' = H_1(ssid PRS CI)$
G = Map2Point(g')		G = Map2Point(g')
$y_a \leftarrow \{1 \dots m_{\mathcal{J}}\}$		$y_b \leftarrow \{1 \dots m_{\mathcal{J}}\}$
$Y_a = G^{y_a \ c_{\mathcal{J}}}$		$Y_b = G^{y_b \ c_{\mathcal{J}}}$
	$\xrightarrow{Y_a}$	
	$\overleftarrow{Y_b}$	
$K = Y_b^{y_a \ c_{\mathcal{J}}}$		$K = Y_a^{y_b \ c_{\mathcal{J}}}$
abort if Y_b invalid		abort if Y_a invalid
$sk_1 = H_2(ssid K)$		$sk_1 = H_2(ssid K)$

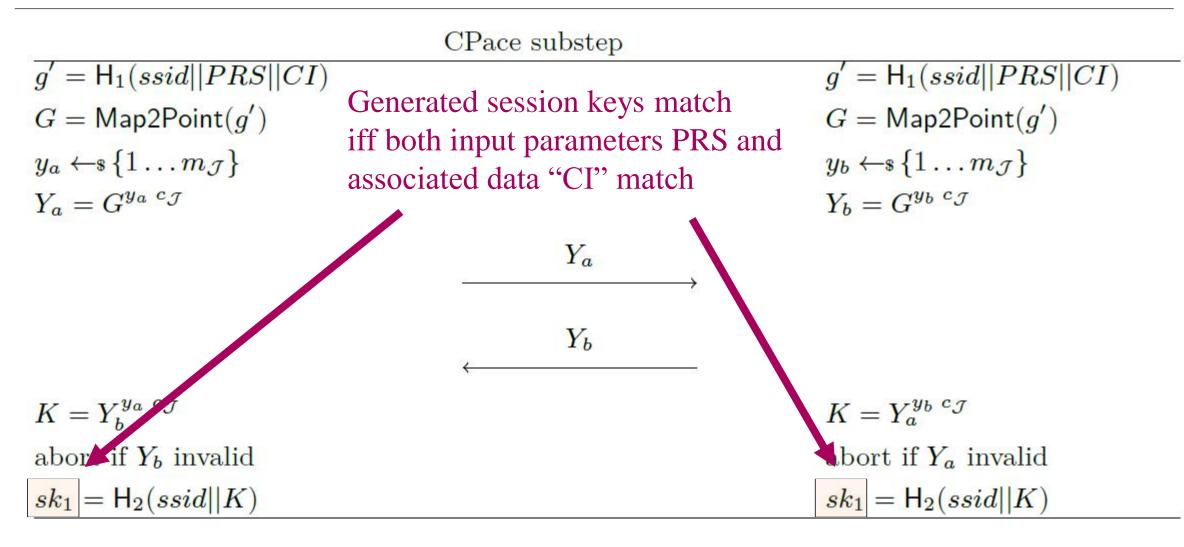


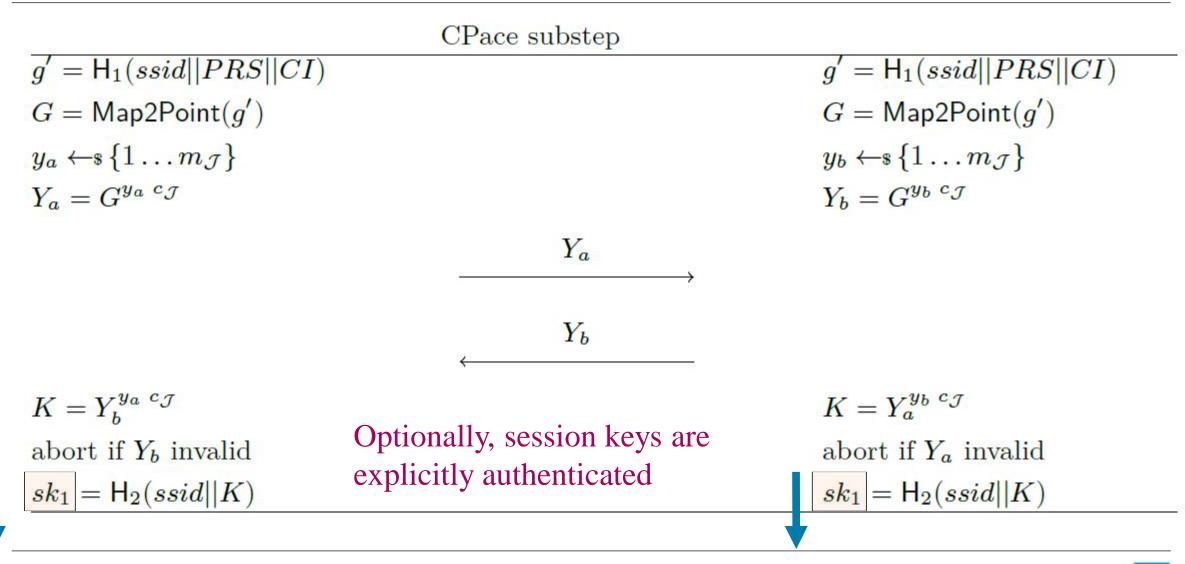





	CPace substep	
$g' = H_1(ssid PRS CI$	<u>()</u>	$g' = H_1(ssid PRS CI)$
G = Map2Point(g')		G = Map2Point(g')
$y_a \leftarrow \{1 \dots m_{\mathcal{J}}\}$ $Y_a = G^{y_a \ c_{\mathcal{J}}}$		$y_b \leftarrow \{1 \dots m_{\mathcal{J}}\}$
$Y_a = G^{y_a \ c_{\mathcal{J}}}$		$Y_b = G^{y_b \ c_{\mathcal{J}}}$
	$\xrightarrow{Y_a}$ $\xrightarrow{Y_b}$	
	<	
$K = Y_b^{y_a \ c_{\mathcal{J}}}$		$K = Y_a^{y_b \ c_{\mathcal{J}}}$
abort if Y_b invalid	Diffie-Hellman step allows for	abort if Y_a invalid
$sk_1 = H_2(ssid K)$	x-coordinate-only algorithms	$sk_1 = H_2(ssid K)$

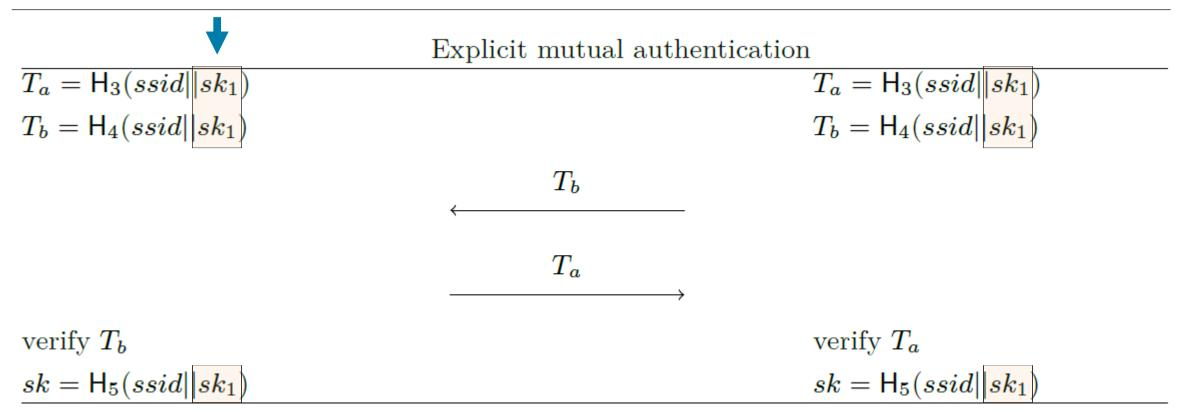






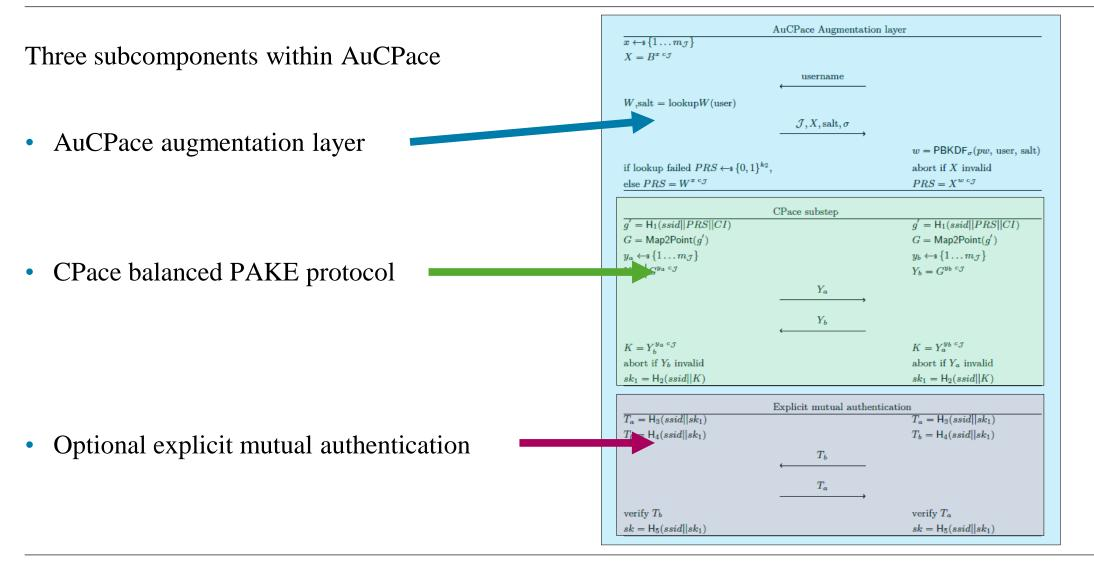
Three subcomponents within AuCPace





Note that no communication transcripts were necessary for generating the session keys and authentication messages!

The modular AuCPace protocol construction // Security analysis





Security analysis – 1 –

Proof that CPace protocol executions are indistinguishable from an ideal functionality

 $\mathcal{F}_{\rm pwKE}$

[CHK+05] for an observing environment

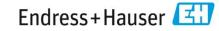
 \mathcal{Z}

for all real-world adversaries

 \mathcal{A}

under the specified hardness assumptions

	AuCPace Augmentation la	ayer
$x \leftarrow \{1 \dots m_{\mathcal{J}}\}$		
$X = B^{x \ c \mathcal{J}}$		
	username	
W,salt = lookup W (user)	,	
w,san = lookupw (user)		
	$\mathcal{J}, X, \operatorname{salt}, \sigma$	
		$w = PBKDF_{\sigma}(pw, \text{user, salt})$
if lookup failed $PRS \leftarrow \{0, 1\}^{k_2}$,		abort if X invalid
else $PRS = W^{x c j}$		$PRS = X^{w c_{\mathcal{J}}}$
	CPace substep	
$g' = H_1(ssid PRS CI)$		$g' = H_1(ssid PRS CI)$
G = Map2Point(g')		G = Map2Point(g')
$y_a \leftarrow \{1 \dots m_{\mathcal{J}}\}$		$y_b \leftarrow \{1 \dots m_{\mathcal{J}}\}$
$Y_a = G^{y_a \ c_{\mathcal{J}}}$		$Y_b = G^{y_b \ c\mathcal{J}}$
	Y_a	
	V	
	<i>Y_b</i> ←	
$K = Y_b^{y_a \ c_{\mathcal{J}}}$		$K = Y_a^{y_b \ c_{\mathcal{J}}}$
abort if Y_b invalid		abort if Y_a invalid
$sk_1 = H_2(ssid K)$		$sk_1 = H_2(ssid K)$
$\overline{T_a} = H_3(ssid sk_1)$	Explicit mutual authentic	$\frac{\text{ation}}{T_a = H_3(ssid sk_1)}$
$T_a = \Pi_3(ssid sk_1)$ $T_b = H_4(ssid sk_1)$		$T_a = H_3(ssid sk_1)$ $T_b = H_4(ssid sk_1)$
$T_b = \Pi_4(satu sh1)$	-	$\Gamma_b = \Pi_4(3364 3K_1)$
	$\leftarrow T_b$	
	T	
	$\xrightarrow{T_a}$	
verify T_b		verify T_a
		v



Security analysis – 2 –

Replace CPace in AuCPace with \mathcal{F}_{pwKE}

	CPace Augmentation layer
$x \leftarrow \{1 \dots m_{\mathcal{J}}\}$	
$X = B^{x \ c \mathcal{J}}$	
	username
W,salt = lookup W (user)	
	$\mathcal{J}, X, \mathrm{salt}, \sigma$
—	
	$w = PBKDF_{\sigma}(pw, \text{ user, salt})$
if lookup failed $PRS \leftarrow \{0,1\}^{k_2}$,	abort if X invalid
else $PRS = W^{x \ c_{\mathcal{J}}}$	$PRS = X^{w \ c_{\mathcal{J}}}$
-	The functionality F_{peKE} is parametrized by a security parameter k. It interacts with an adversary S and a set of parties via the following queries:
$\mathcal{F}_{\text{pwKE}}$	an aversary S and a set of partness via the following queries: Upon receiving a query (NewSession, <i>sid</i> , P_i , P_j , <i>puc</i> , <i>puc</i> , <i>olo</i>) from party P_i : Send (NewSession, <i>sid</i> , P_i , P_j , <i>tole</i>) to S. In addition, if this is the first NewSession query, or if this is the second NewSession query and there is a record (P_j , P_i , <i>pu'</i>), then record (P_i , P_i , <i>pu'</i>) and mark this record fresh.
PWILL	Upon receiving a query (TestPwd.sid, P_i, pw') from the adversary S : If there is a record of the form (P_i, P_j, pw) which is fresh, then do: If $pw = pw'$, mark the record compromised and reply to S with "correct guess". If $pw \neq pw'$, mark the record interrupted and reply with "wrong guess".
	Upon receiving a query (NewKey,sid, P_i , sk) from S where $ sk = k$: If there is a record of the form (P_i, P_j, pw) , and this is the first NewKey query for P_i , then:
	• If this record is compromised, or either P_i or P_j is corrupted, then output (sid,sk) to player $P_i.$
	 If this record is fresh, and there is a record (P_j, P_i, pw') with pw' = pw, and a key sk' was sent to P_j and (P_j, P_i, pw) was fresh at the time, then output (sid, sk') to P_i.
	• In any other case, pick a new random key sk^\prime of length k and send (sid,sk^\prime) to $P_i.$
	Either way, mark the record (P_i, P_j, pw) as completed.
$\overline{T_a} = H_3(ssid sk_1)$	plicit mutual authentication $T_a = H_3(ssid sk_1)$
u u u	$T_a = H_3(ssia s\kappa_1)$ $T_b = H_4(ssid sk_1)$
$T_b = H_4(ssid sk_1)$	$I_b = H_4(ssia s\kappa_1)$
	T_b
←	
_	T_a
verify T_b	verify T_a
$sk = H_5(ssid sk_1)$	$sk = H_5(ssid sk_1)$
$s\kappa = \Pi_5(ssta s\kappa_1)$	$s\kappa = n_5(ssiu_{ }s\kappa_1)$



Security analysis – 3 –

Proof that execution of AuCPace protocol runs that use \mathcal{F}_{pwKE} are indistinguishable from executions using the ideal functionality

 $\mathcal{F}_{\mathrm{apwKE}}$


[GMR06]

Au	CPace Augmentation layer
$x \leftarrow \{1 \dots m_{\mathcal{J}}\}$	
$X = B^{x \ c_{\mathcal{J}}}$	
	username
W and the land W (and a)	
W,salt = lookup W (user)	
_	$\mathcal{J}, X, \operatorname{salt}, \sigma \longrightarrow$
	$w = PBKDF_{\sigma}(pw, \text{ user, salt})$
if lookup failed $PRS \leftarrow \{0,1\}^{k_2}$,	abort if X invalid
else $PRS = W^{x \ c_{\mathcal{J}}}$	$PRS = X^{w \ c_{\mathcal{J}}}$
-	The functionality F_{paKE} is parametrized by a security parameter k. It interacts with an adversary S and a set of parties via the following queries:
\mathcal{F}_{pwKE}	an aversary 5 and a see of partices via the downing queries. Upon receiving a query (NewSession, <i>sid</i> , <i>P_i</i> , <i>P_j</i> , <i>pucol</i>) from party <i>P_i</i> : Send (NewSession, <i>sid</i> , <i>P_i</i> , <i>P_j</i> , <i>role</i>) to <i>S</i> . In addition, if this is the first NewSession query, or if this is the second NewSession query and there is a record (<i>P_j</i> , <i>P_i</i> , <i>pu'</i>), then record (<i>P_i</i> , <i>P_i</i> , <i>pu'</i>) and mark this record fresh.
pwitt	Upon receiving a query (CIstPwd.id, P, pw') from the adversary S : If there is a record of the form (P_i, P_j, pw) which is fresh, then do: If $pw = pw'$, mark the record compromised and reply to S with "correct guess". If $pw \neq pw'$, mark the record interrupted and reply with "wrong guess".
	Upon receiving a query (NewKey,sid, P_i , sk) from S where $ sk = k$: If there is a record of the form (P_i, P_j, pw) , and this is the first NewKey query for P_i , then:
	 If this record is compromised, or either P_i or P_j is corrupted, then output (sid, sk) to player P_i.
	 If this record is fresh, and there is a record (P_j, P_i, pu') with pu' = pu, and a key sk' was sent to P_j and (P_j, P_i, pw) was fresh at the time, then output (sid, sk') to P_i.
	\bullet In any other case, pick a new random key sk' of length k and send (sid,sk') to $P_i.$
	Either way, mark the record (P_i, P_j, pw) as completed.
-	
	plicit mutual authentication $T_a = H_3(ssid sk_1)$
$T_a = H_3(ssid sk_1)$ $T_b = H_4(ssid sk_1)$	$T_a = H_3(ssid sk_1)$ $T_b = H_4(ssid sk_1)$
$I_b = \Pi_4(ssia s\kappa_1)$	
	T_b
	T _a
verify T _b	\rightarrow verify T_a
$sk = H_5(ssid sk_1)$	$sk = H_5(ssid sk_1)$
an - 115(aarallan1)	$sh = H_5(sstullsh1)$



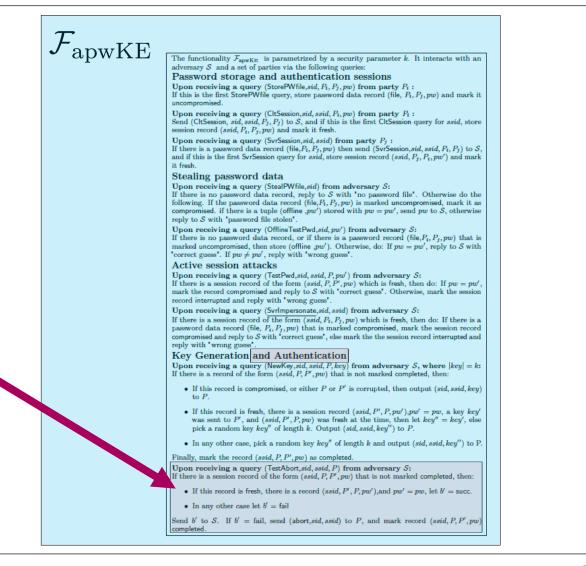
Security analysis – 4 –

Conclusion: AuCPace is a secure verifier-based PAKE protocol



Security analysis – 4 –

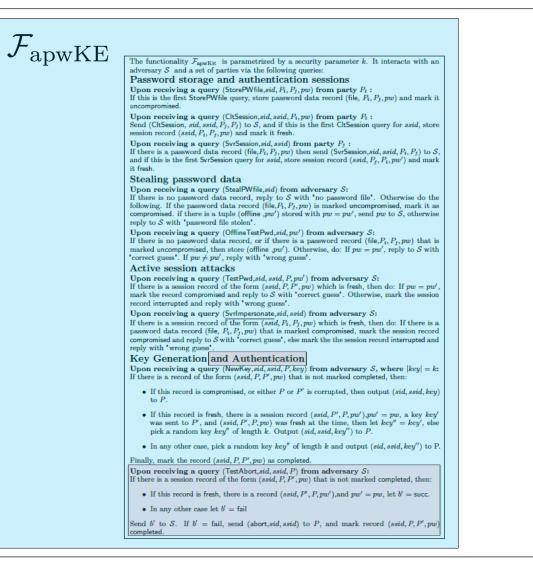
Conclusion: AuCPace is a secure verifier-based PAKE protocol *optionally* allowing for explicit mutual authentication of session keys





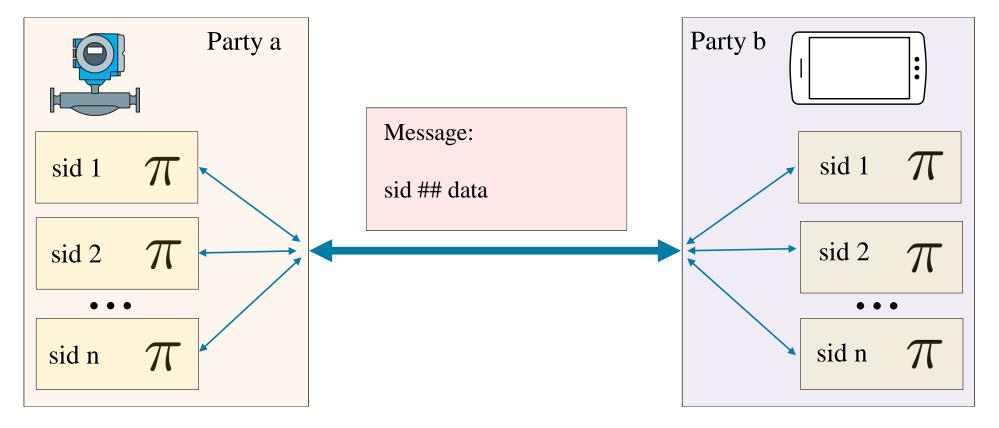
AuCPace security assumptions:

- Computational Diffie-Hellman problem (CDH)
- Discrete log of S' = Map2Point(s) unknown.
- Programmable random oracle $\mathcal{F}_{\mathrm{RO}}$
- Upon availability of an inverse map Map2Point⁻¹ security also maintained with respect to adaptive adversaries.






• UC[Can01] allows for an unlimited number of concurrently executed protocol instances π distinguished by a session ID (sid) (sid,ssid pair in JUC [CR03])





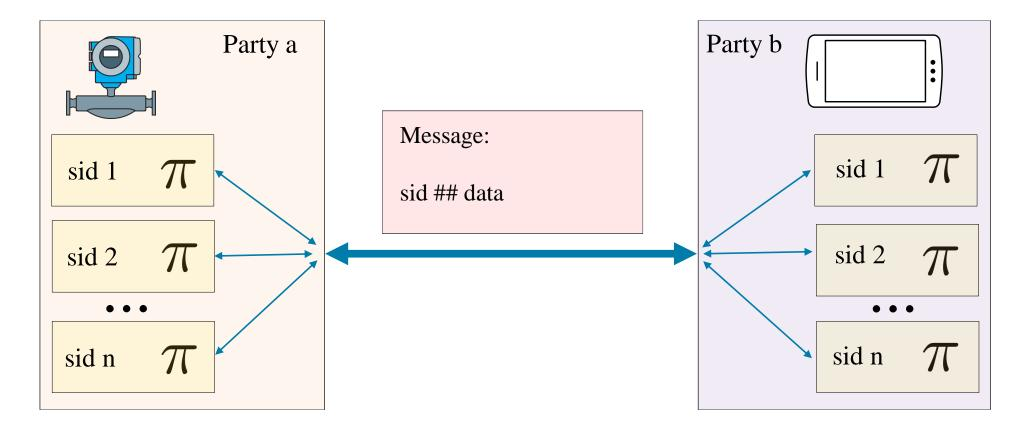
• Straight-forward approach for establishing *sid* in the real world: nonce-round prior to the protocol.



• In the literature this complexity coming with *any* UC security proof is not always considered to the same extend [JKX18,GMR06].




• Proof technicality: *sid* needed for addressing purposes in the simulation environment (the UC Turing machines don't have something such as "concurrent TCP channels")



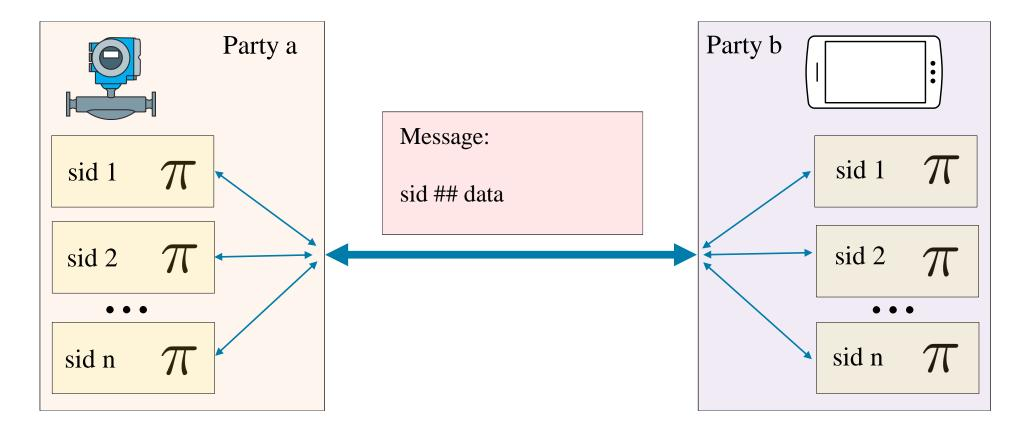


 Proof technicality: *sid* needed for addressing purposes in the simulation environment (Need for addressing => Technical need for establishment **prior** to the protocol run)





• Session IDs are sometimes also used for a session specific nonce value (Here: No technical need for nonce agreement *prior* to entering the protocol)





Use of the UC session ID as ephemeral nonce value in the AuCPace protocol

 $\mathcal{F}_{\mathrm{RO}}$

- AuCPace uses *sid* as nonce
- *sid* prepended to hash inputs
 => outputs become ephemeral
 => different *sid* never share queries to

 $g' = H_1[ssid] PRS||CI)$ G = Map2Point(g') $y_a \leftarrow \{1 \dots m_{\mathcal{J}}\}$ $Y_a = G^{y_a \ c_{\mathcal{J}}}$

 $T_b = \mathsf{H}_4(ssid||sk_1)$

Küsters, Tüngerthal and Rausch [KTR13]: doing so is important for composability guarantees when combining joint state with global random oracles (IITM model).

 $K = Y_b^{y_a \ c_{\mathcal{J}}}$ abort if Y_b invalid $sk_1 = \mathsf{H}_2[ssid]K)$ Explicit 1 $\overline{T_a = \mathsf{H}_3[ssid]sk_1}$

Orace su

Comparison of different PAKE protocols

Following slides:

Comparison of AuCPace with the other augmented PAKE protocols that come with proven forward security.

- VTBPEKE: Pointcheval and Wang [PW17]
- OPAQUE: Jarecki, Krawczyk and Xu [JKX18]

Other related V-PAKE protocols:

• BSPAKE, SPAKE2+: (no security proof provided)



Comparison of different PAKE protocols

Following slides:

Comparison of AuCPace with the other augmented PAKE protocols that come with proven forward security.



Pointcheval and Wang [PW17]

Jarecki, Krawczyk and Xu [JKX18]

Other related V-PAKE protocols:

BSPAKE. SPAKE2+: (no security proof provided)

Protocols nominated in the currently ongoing PAKE selection process at CFRG



	AuCPace	AuCPace	VTBPEKE	OPAQUE
	(part.)			
message count	4	4	3	3
message count pw-Registr.	1c	1c	1c	1s + 2c
precomp. res.	optional	optional	no	yes
proof	UC	UC	BPR(ROR)	UC
comp. complexity server	2v	3v+1f	3v+1f+1i	3v+1f
comp. complexity client	$3\mathrm{v}$	3v	3v+1f	4v+1f
x-coordinate only	possible	possible	-	-
simplified point ver.	possible	possible	-	-
pw-verifier size estimate	$\approx 96B$	$\approx 64B$	$\approx 64B$	$\approx 280\mathrm{B}$
total message size estimate	$\approx 160 \mathrm{B}$	$\approx 160 \mathrm{B}$	$\approx 160 \mathrm{B}$	$\approx 280 \mathrm{B}$
Map2Point necessary	yes	yes	no	yes

	AuCPace (part.)	AuCPace	VTBPEKE	OPAQUE		
message count	4	4	3	3		
message count pw-Registr.	1c	1c	1c	1s + 2c		
precomp. res.	optional	optional	no	yes		
proof	UC	UC	BPR(ROR)	UC		
comp complexity server	$9_{\rm W}$	$3v \pm 1f$	$3v \perp 1f \perp 1i$	$3v \perp 1f$		
uCPace and OPAQUE provide stronger security guarantees than VTBPEKE						

by offering pre-computation attack resistance and universal composability.

In comparison to OPAQUE, AuCPace considers a more powerful adaptive adversary model.





Pre-computation attack resistance option of AuCPace

- Pre-computation attack resistance as introduced by Jarecki, Krawczyk and Xu [JKX18]
- The salt value for password hashing is kept secret from the adversary.
- Offline attacks become possible only after stealing the password database.
- See Appendix C of the updated eprint paper version as prepared for CFRG PAKE selection process (<u>https://eprint.iacr.org/2018/286.pdf</u>)

Cost of this additional security feature for AuCPace:
 +1 scalar multiplication for server, +2 scalar multiplications + 1 inversion for client.

	AuCPace (part.)	AuCPace	VTBPEKE	OPAQUE
message count	4	4	3	3
message count pw-Registr.	1c	1c	1c	1s + 2c
OPAQUE and VTBPEKE ar	e monolith	nic construc	ctions and me	erge
authentication and session keep	ey generati	on.		
Require one message less th	an AuCPac	e.		
comp. complexity client	3v	3v	3v+11	4v + 11
<i>x</i> -coordinate only	possible	possible	-	-
simplified point ver.	possible	possible	-	-
pw-verifier size estimate	$\approx 96B$	$\approx 64B$	$\approx 64B$	$\approx 280\mathrm{B}$
total message size estimate	$\approx 160 \mathrm{B}$	$\approx 160 {\rm B}$	$\approx 160 \mathrm{B}$	$\approx 280 \mathrm{B}$
Map2Point necessary	yes	yes	no	yes

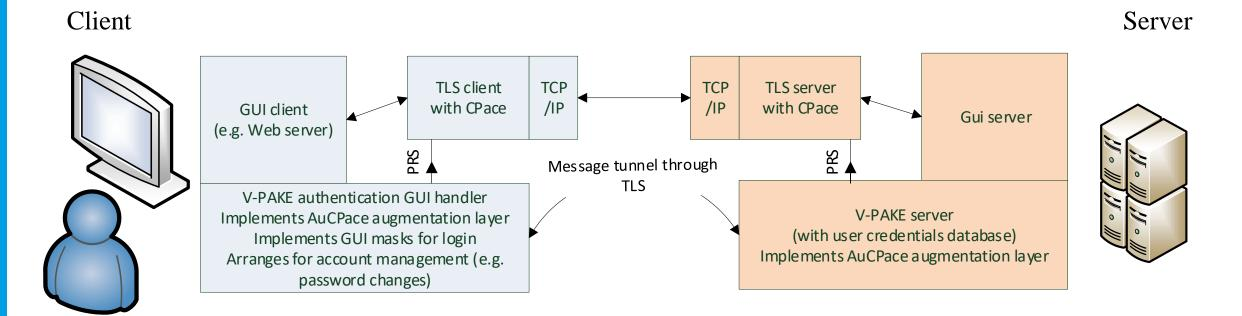
	AuCPace	AuCPace	VTBPEKE	OPAQUE
	(part.)			
message count	4	4	3	3
message count pw-Registr.	1c	1c	1c	1s + 2c
For OPAQUE the paral	llelism con	nes at the c	ost of signifi	cantly larger
password verifiers, eve	n when co	nsidering p	oint compres	ssion.
comp. complexity server	2v	3v+1t	3v+11+11	3v+1t
comp. complexity client	$3\mathrm{v}$	$3\mathrm{v}$	3v+1f	4v+1f
x-coordinate only	possible	possible	-	-
simplified point ver.	possible	possible	-	-
pw-verifier size estimate	$\approx 96B$	$\approx 64B$	$\approx 64B$	$\approx 280B$
total message size estimate	$\approx 160 \mathrm{B}$	$\approx 160 \mathrm{B}$	$\approx 160 \mathrm{B}$	$\approx 280\mathrm{B}$
Map2Point necessary	yes	yes	no	yes

	AuCPace	AuCPace	VTBPEKE	OPAQUE	
	(part.)				
message count	4	4	3	3	
message count pw-Registr.	1c	1c	uCPace needs	narticularly	v little
precomp. res.	optional	option	omputational r		
proof	\mathbf{UC}		onstrained serv		
comp. complexity server	2v	3V + 1			altially
comp. complexity client	3v	3v at	igmented cont	liguration.	
x-coordinate only	possible	possil	ain design tor	ant for our o	macifia
simplified point ver.	possible	possit /	ain design tar		specific
pw-verifier size estimate	$\approx 96B$	≈ 64	setting. [HL	.1 /]	
total message size estimate	$\approx 160 \mathrm{B}$	$\approx 160 \mathrm{B}$	$\approx 160 \mathrm{B}$	$\approx 280 \mathrm{B}$	
Map2Point necessary	yes	yes	no	yes	

	AuCPace	AuCPace	VTBPEKE	OPAQUE			
	(part.)						
message count	4	4	3	3			
message count pw-Registr.	1c	1c	1c	1s + 2c			
 require explicit mutual In case that explicit mutual 	 Unlike VTBPEKE both, AuCPace and OPAQUE don't mandatorily require explicit mutual authentication. In case that explicit mutual authentication is not required by the application, one communication round could be avoided. 						
simplined point ver.	possible	possible	-	-			
pw-verifier size estimate	$\approx 96 \mathrm{B}$	$\approx 64B$	$\approx 64B$	$\approx 280 \mathrm{B}$			
total message size estimate	$\approx 160 \mathrm{B}$	$\approx 160 \mathrm{B}$	$\approx 160 \mathrm{B}$	$\approx 280 \mathrm{B}$			
Map2Point necessary	yes	yes	no	yes			

	AuCPace	AuCPace	VTBPEKE	OPAQUE
	(part.)			
message count	4	4	3	3
message count pw-Registr.	1c	1c	1c	1s + 2c
AuCPace: modular con	struction			
Separation into an augr		aver and h	alanced CPa	
	incintation i	ayer and b		
				. 1
Possible advantage for	V-PAKE 11	ntegration	into transport	t layer
User account complexi	ty of augm	ented PAK	E could be b	etter kept
away from transport lay	•			L
total message size estimate			$\approx 100D$	$\approx 200 \mathrm{D}$
Map2Point necessary	yes	yes	no	yes

CFRG PAKE selection process: Suggestion for augmented PAKE (V-PAKE)

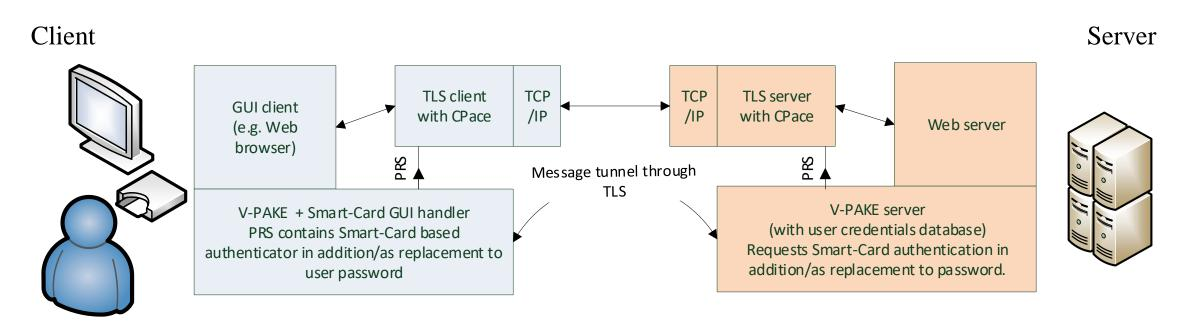


TLS implements a tunneling mechanism for authentication message exchange

TLS implements UC-secure balanced PAKE CPace

UC-Secure "augmentation layer" establishes ephemeral PRS on both sides using tunneled information messages in the TLS handshake and post-handshake phases.

Suggestion

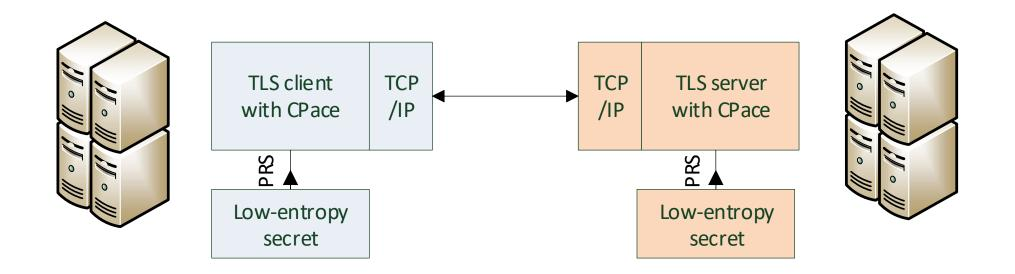


Future extensions (e.g. "UC-Secure smart-card-based authentication", "UC-Secure fingerprint-based" authentication, RADIUS-server based authentication) could use the same TLS-CPace APIs for future extensions without need of modification of the TLS stack core.

Different ways of calculating the PRS input to CPace will be possible.

TLS-CPace just manages session confidentiality, integrity, forward secrecy and authenticates PRS.

Machine-Machine balanced Use-Case



• Machine/Machine interfaces could use CPace without an augmentation layer based on a pre-shared secret "PRS" which may be of low entropy.



	AuCPace	AuCPace	VTBPEKE	OPAQUE	
	(part.)			· · · · 11	11
message count	4	4		specificall	•
message count pw-Registr.	1c	1c		ing implem	
precomp. res.	optional	optional		nd for ease-	of-
proof	\mathbf{UC}	\mathbf{UC}	B implement	ntation	
comp. complexity server	2v	3v+1f	3v+1f+1i	3v+1f	-
comp. complexity client	3v	3v	3v+1f	4v+1f	
<i>x</i> -coordinate only	possible	possible	-	-	-
simplified point ver.	possible	possible	-	-	
pw-verifier size estimate	$\approx 96B$	$\approx 64B$	$\approx 64B$	$\approx 280 \mathrm{B}$	-
total message size estimate	$\approx 160 \mathrm{B}$	$\approx 160 \mathrm{B}$	$\approx 160 \mathrm{B}$	$\approx 280\mathrm{B}$	
Map2Point necessary	yes	yes	no	yes	-

Improvements regarding Elligator2 in comparison to [HL17]

- Standard (naive) implementation of Elligator2 [BHKL13] requires two separate field exponentiations (one for the inverse and one for the Legendre symbol).
- Using the inverse square root algorithm of [BDL+11]: one single exponentiation.
- Improvement accounts for about 4% of speed/power improvement regarding the balanced CPace protocol on a Cortex M0
- (Recall Riad Wahby's talk yesterday)

Fe25519 field operations on ARM Cortex M4

	$A_i \times B_j$	A0	A1	A2	A3	A4	A5	A6	A7
 Schoolbook multiplication strategy 	B0	1	5	10	15	20	25	28	48
	B1	0	6	11	16	21	26	29	31
	B2	2	7	12	17	22	27	30	32
• Sequence of partial word products optimized for	B3	3	8	13	18	23	49	50	51
keeping input operands and partial results in	B4	4	9	14	19	24	52	53	54
	B5	33	36	39	42	45	55	56	57
registers	B6	34	37	40	43	46	58	59	60
	B7	35	38	41	44	47	61	62	63
T / 1°CC / 1		I							
 Important difference in comparison to previous speed 	$A_i \times A_j$	A0	A1	A2	A3	A4	A5	A6	A7
record Hayato Fujii and Diego Aranha [FA17]:	A0	1	2						
Merging integer arithmetic with reduction	A1	0	3						
merging integer artainette with reduction	A2	5	6	15					
	A3	4	11	12	19				
• A+B, A-B, A + 121666 B as inline assembly	A4	8	9	16	23	32			
• A+B, A-B, A + 121666 B as inline assembly	A5	7	13	20	24	27	34		
	A6	10	17	21	25	28	30	35	
	A7	14	18	22	26	29	31	33	36

Fe25519 field operations on ARM Cortex M4

			$A_i \times B_j$	A0	A1	A2	A3	A4	A5	A6	A7
Schoolbook multiplication strategy				1	5	10	15	20	25	28	48
			B1	0	6	11	16	21	26	29	31
			B2	2	7	12	17	22	27	30	32
•	• Sequence of partial word products optimized for				8	13	18	23	49	50	51
	keeping input operands and partial results in				9	14	19	24	52	53	54
			B5	33	36	39	42	45	55	56	57
	registers	Assembly code created by use	B6	34	37	40	43	46	58	59	60
		of automatic code generator	Β7	35	38	41	44	47	61	62	63
•	Important difference in	handling register allocation.	A_j	A0	A1	A2	A3	A4	A5	A6	A7
record [FA17]	record [FA17]:	(correctness issue!)	A0	1	2						
	Merging integer arithn	netic with reduction		0	3						
			A2 A3	5	6	15					
				4	11	12	19				
• A+B, A-B, A + 1216	$A \perp B$ $A = A = A \perp 1216$	66 D as inline assembly	A4	8	9	16	23	32			
	as inline assembly	A5	7	13	20	24	27	34			
			A6	10	17	21	25	28	30	35	
			A7	14	18	22	26	29	31	33	36

Experimental results for fe25519 field operations

• Significant cycle-count improvement in comparison to previous speed record [FA17]

Target	f	x + y	x - y	$*A_0$	$+ * A_0$	x^2	x * y	
nRF51822	16	120	147	193	-	998	1478	$\mathbb{F}_{(2^{255}-19)}$, this work
STM32F411	?	73	77	129	-	563	631	$\mathbb{F}_{(2^{255}-19)}, [DSS16]$
MK20DX	72	86	86	76	-	252	276	$\mathbb{F}_{(2^{255}-19)}, [FA17]$
STM32F411	16	55	72	-	58	153	222	$\mathbb{F}_{(2^{255}-19)}$, this work
STM32L476	16	52	65	-	55	153	220	$\mathbb{F}_{(2^{255}-19)}$, this work
STM32L476	80	95	124	-	95	168	237	$\mathbb{F}_{(2^{255}-19)}$, this work
nRF52832	64	62	70	-	65	162	229	$\mathbb{F}_{(2^{255}-19)}$, this work
STM32F407	84	56	74		56	155	223	$\mathbb{F}_{(2^{255}-19)}$, this work
STM32F407	84	86	-	-	-	215	358	$\mathbb{F}_{(2^{127}-1)^2}$ [LLP ⁺ 17]

Speed results for X25519 on Cortex M0 and Cortex M4

• Speed of X25519 competitive even in comparison with solutions using endomorphisms.

Target	f / MHz	X25519		
nRF51822	16	3,474,201	this work	
STM32F411	?	1,816,351	[dG15]	
STM32F411	?	1,563,852	[DSS16]	
MK20DX	72	$907,\!240$	[FA17]	
STM32L476	$16; 80^{(p)}; 80$	609,779; 857,002; 971,272	this work	
nRF52832	64	634,567	this work	
STM32F411	$16; 100^{(p)}; 100$	625, 347; 625, 449; 734, 554	this work	
STM32F407	16; 84(p); 168 ^{(p)} ; 168	$625,358;\ 626,719;\ 655,891;\ 847,048$	this work	
?	?	$548,\!873$	[Len 18]	
STM32F407	$84^{(p)}$	542,900 (Four \mathbb{Q})	[LLP+17]	

Speed results for X25519 and AuCPace

• Speed of our X25519 competitive even in comparison with solutions using endomorphisms.

```
Update August 2019: New X25519 speed record by Emil Lenngren [LEN18]
Full X25519 in assembly using non-standard ABI function calls passing full
fe25519 operands in registers.
=> even fewer operand load/store operations
                  16; 100^{(p)}; 100
                                                                          this work
STM32F411
                                          625,347; 625,449; 734,554
              16; 84(p); 168^{(p)}; 168
                                      625,358; 626,719; 655,891; 847,048
STM32F407
                                                                          this work
?
                                                                          [Len18]
                                                   548,873
                      84^{(p)}
STM32F407
                                               542,900 \text{ (Four}\mathbb{Q})
                                                                           [LLP+17]
```

RAM/ROM requirements for AuCPace

Target	RAM	ROM	RAM	ROM	
Target	ACE	ACE	X25519	X25519	
Cortex-M0	264(396)	11252	0(572)	6108	this work
Cortex-M4	264(268)	8896	0 (444)	3324	this work
Cortex-M4				4152	[FA17]
Cortex-M4				3786	[DSS16]

Table 7: Memory consumption in bytes for asynchronized implementation of AuCPace (ACE) and X25519 for Cortex M0 and M4 microcontrollers. Results were obtained with arm-none-eabi-gcc -O2 (gcc version 4.9.3). RAM consumption is separated in static memory (stack memory) respectively.

Summary

- If you cannot avoid using password for remote access authentication, we recommend:
 V-PAKE + memory hard password hashing
- Result of our *system-level optimization strategy* for constrained servers: AuCPace and CPace
- AuCPace / CPace analysis in the UC framework
- AuCPace25519 and X25519 very efficient on ARM Cortex-M0 and M4, competitive even with the fastest known approaches benefiting from endomorphisms.

We thank all reviewers/referees from CHES and CFRG for their care with the manuscript and the constructive and helpful feedback.

Thank you very much for your attention

Updates from summer 2019 included in eprint version of the TCHES paper https://eprint.iacr.org/2018/286.pdf (pre-computation attack resistance option)



